Production Daily Health Report

Monday February 20th, 2017 (10:00 AM EDT)



Notice	Status	Transferred	QC Passed	QC Pending	Held
DHS1605 -Benefit Decision Notice	Passed	Pending	0	503	0
DHS3503-Additional Documentation Required	Passed	Pending	0	155	0

Batches

Failed		Passed	Held / Not Scheduled*
0		77	242
Status		In	npact
N/A			
N/A			
Passed			
	O Status N/A N/A Passed Passed Passed Passed	O Status N/A N/A Passed Passed Passed Passed	O 77 Status In N/A N/A Passed Passed Passed Passed Passed

Interfaces

Critical Trading Partner	Transfer Status	QC Status	Impact
MMIS	Passed	Passed	
FIS (EBT)	Passed	Passed	
Child Support	Passed	Passed	
SSA	N/A	N/A	
Bank of America	N/A	N/A	
Santander	N/A	N/A	
Welligent	N/A	N/A	
Carriers & NFP	Passed	Passed	
DCYF	Passed	Passed	

^{*}This includes jobs that are monthly that have not hit their execution date as well as jobs that have known issues.

RIBridges Top Issues Impacting Cases

Monday February 20th, 2017 (10:00 AM EDT)

	Current Week		Previous Week
	0	P1 Incidents	0
	0	P2 incidents	0
	918	P3 incidents	960
and D2 Jagua Summany	61	P4 incidents	59

P1 and P2 Issue Summary

Priority Issue Root cause Resolution

System Application Statistics

Below provides the applications that have been submitted into the system from September 12th to February 19th

Start of the Day

1,058 Scanned/Indexed

22,681

Processed*

50,773

Completed**

74,512

Total***



63

Scanned/Indexed

132

Completed

417

613

Total

End of the Day

1,122

Scanned/Indexed

22,813

Processed

51,190

Completed

75,125

Total

*** Total is the total number of applications present in the system

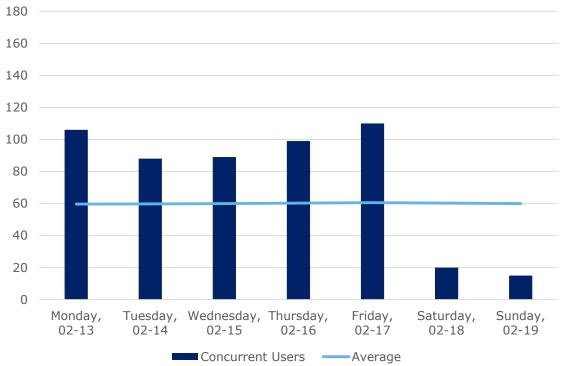
^{*} Processed applications have gone through the application registration process, but eligibility has not been run.

^{**} Completed applications have been processed and have had eligibility run.

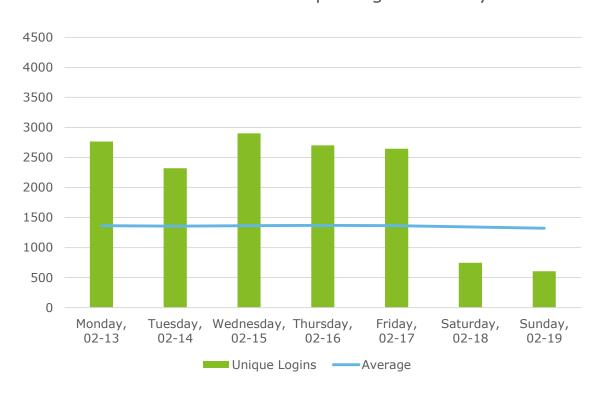
RIBridges Technical Metrics – Customer Portal

Monday February 20th, 2017 (10:00 AM EDT)

Customer Portal Concurrent Logins Per Day



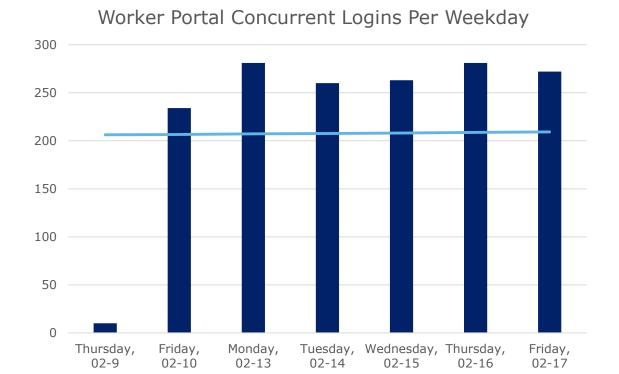
Customer Portal Unique Logins Per Day



^{*}Concurrent is over five minutes

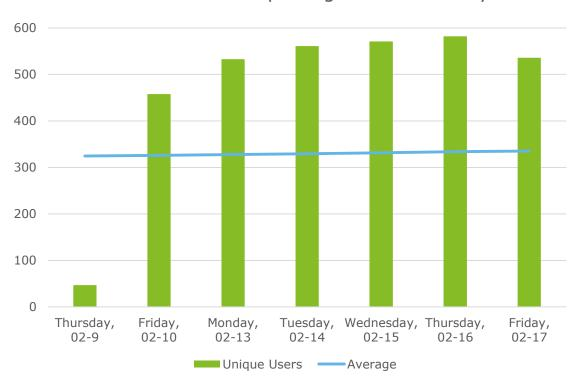
RIBridges Technical Metrics – Worker Portal

Monday February 20th, 2017 (10:00 AM EDT)



Concurrent Users ——Average

Worker Portal Unique Logins Per Weekday



^{*} Concurrent is over five minutes

^{**} Exact number of concurrent logins with no exclusions

^{*} Excludes Deloitte and contractor logins prior to 11/30.

^{**} Deloitte and contractor logins included 11/30 and on

RIBridges Technical Metrics – P2 Incident Report

Monday February 20th, 2017 (10:00 AM EDT)

P2 Cumulative Incidents Open by Day



RIBridges Technical Metrics – Agency Priority 3 Incidents (P3 Blockers)

Monday February 20th, 2017 (10:00 AM EDT)

Total Priority 3 Blocker* Incidents Open by Day

